

## **3G-RC3**

## **3 LIGHT RECESSED MADISON**

Solid aluminum double gimbal with dual axis adjustability Standard 95+ CRI LED system with performance up to 132 LPW Delivered lumen range per fixture head up to 4000lm at 95+ CRI Regressed LED source for enhanced glare control 10° to 90° beam angle options suitable for various applications New construction housing with IC housing option available Companion to 3G's Madison product family

**40 -** 4000 LUMENS (12,000 TOTAL)

All lumen outputs are **delivered lumens** at 95+ CRI



**90D-** 90° \*

\*90D optic supplied with lens Not available with other lens options

PROJECT:		TYPE:	TYPE:	
CATALOG#:			DATE:	QTY:
CAT. NO	LUMEN OUTPUT (PER FIXTURE HEAD)**	CRI	COLOR TEMP	BEAM ANGLE
3G-RC3	10 - 1000 LUMENS (3000 TOTAL)	<b>H95 -</b> 95+ CRI	<b>27K -</b> 2700K	10D - 10° 1
	15 - 1500 LUMENS (4500 TOTAL)		<b>30K -</b> 3000K	<b>20D -</b> 20°
	<b>20 -</b> 2000 LUMENS (6000 TOTAL)		<b>35K -</b> 3500K	<b>40D-</b> 40°
	25 - 2500 LUMENS (7500 TOTAL)		<b>40K -</b> 4000K	<b>60D-</b> 60°
	<b>30 -</b> 3000 LUMENS (9000 TOTAL)			90D-90°*

VOLTAGE	DRIVER	TRIM FLANGE	GIMBAL FINISH
<b>UNV -</b> 120/277V	<b>DIM</b> - 0-10V (100-1%)	WT - WHITE TRIM	NG - NATURAL ALUMINUM
<b>120 -</b> 120V	LE - PHASE DIM 3	BT - BLACK TRIM	BG - BLACK GIMBAL
<b>347 -</b> 347∨ ²	(TRIAC/ELV, 100-1%)	ST - SILVER TRIM	<b>WG -</b> WHITE GIMBAL
	<b>D01</b> - O-1OV (100-0.1%)	XTR - TRIMLESS (MUD-IN DRYWALL)	
	<b>DALI</b> - DALI (100-1%) 4		
	<b>DMX</b> - DMX (100-0%)		
	DHL2 - LUTRON HI-LUME LDE1 (1% ECOSYSTEM)		

	(1% ECOSYSTEM)	
HOUSING FINISH	HOUSING TYPE	OPTIONS
<b>BK</b> - BLACK (STANDARD)	NC - NEW CONSTRUCTION (NON-IC)	2C - 2 CIRCUIT
WH - WHITE	IC - IC HOUSING 5	BH - C-CHANNEL BAR HANGERS
CF - CUSTOM		CP - CHICAGO PLENUM 6
		EMR - REMOTE EMERGENCY BATTERY 7
		SF - SOFTENING LENS
		SB - SANDBLASTED LENS
		LS - LINEAR SPREAD LENS
		HXB - BLACK HEXCELL LOUVER
		STN - NATURAL SNOOT
		STB - BLACK SNOOT
		STW- WHITE SNOOT
		*Lens option not available with 90D optic Maximum 3 optical accessories per fixture head

- 1 10D reflector available up to 2500lm
- 2 347 available in "DIM" 0-10V only (100-1%)
- 3 Phase dimming options available in 120V only
- 4 DALI-2 (Type 6) provided as standard. Please consult factory for DALI (Type 8) options
- 5 IC housing available up to 2500lm
- 6 Chicago Plenum option available with New Construction Housing
- ${\bf 7}\quad {\hbox{Supplied with enclosure with Emergency Battery and driver. Installed remotely by others. Not}\\$ accessible through fixture aperture

\*\* 3G has upgraded our LED system and overall performance at no additional cost. We now offer 95+CRI as standard. All lumen outputs are delivered lumens. This upgraded LED system is more efficient than our previous 80CRI, 90CRI, and 97CRI options. Please see the last page of this spec sheet to cross-reference old lumen outputs with our new, 95+CRI lumen output options

# **3G-RC3**3 LIGHT RECESSED MADISON

## PERFORMANCE (PER FIXTURE HEAD)

LUMEN OUTPUT	DELIVERED LUMENS	SYSTEM WATTS	EFFICACY (LPW)
1000	1000	8.1	123
1500	1500	12.3	122
2000	2000	16.2	123
2500	2500	20.5	122
3000	3000	25.8	116
4000	4000	30.1	117

BASED ON 95+ CRI, 3500K, 40D OPTIC

Lumen output and actual wattage may vary +/- 5%

## **MULTIPLIERS**

BEAM ANGLE			
10D	1.05		
20D	1.03		
40D	1.00		
60D	1.00		
90D	0.90		

COLOR TEMP			
2700K	0.98		
3000K	1.00		
3500K	1.00		
4000K	1.02		

## **HOUSING**

New construction and IC housing options available Housing fabricated in cold rolled steel. Standard black powder coated finish

Maximum ceiling thickness of 1". Consult factory for modifications All housing options designed to be easily converted in field to trim or trimless with minimal components

Housing rated for #12 AWG (4 in, 4 out), 90°C conductors and through branch wiring

#### **TRIM FLANGE**

Features a 3/4" removable trim assembly designed to conceal inner hardware

# **TRIMLESS**

Aluminum mudding flange features a unique reveal that emulates drywall

Integral aluminum blocking support provided to ensure fixture is properly secured within ceiling structure

## **ADJUSTABILITY**

Solid aluminum double gimbal with dual axis adjustability Each double gimbal can be locked in place

### **OPTICS**

Proprietary anodized, aluminum reflectors Beam angle available in 10°, 20°, 40° and 60°, and 90° Reflectors are field replaceable (10° reflector not interchangeable)

## **LED SYSTEM**

Standard 95+ CRI Color consistency <2 SDCM Available in 27K, 30K, 35K, and 40K L90 > 50,000 hours

#### **ELECTRICAL**

Standard 0-10V, constant current drivers 100-1% dimming range and >0.9 power factor Standard 120/277V universal voltage with several driver options 120V Forward Phase/Reverse Phase driver option (100-1%) Integral drivers are easily accessible through luminaire aperture

#### **EMERGENCY**

7W output for 90 minutes (One fixture head +/- 850lm at 95+ CRI) Title 24 Certified

Remote emergency battery not accessible through fixture aperture Maximum remote mounting distance:

3000lm or below - 50ft (12AWG) or 25ft (14AWG)

Above 3000lm - 30ft (12AWG) or 20ft (14AWG)

Caution: Emergency Battery utilizes more than one power source and servicing should be performed by qualified personnel

#### **MOUNTING**

Trim fixture designed for use in drywall, wood, acoustic, and other architectural ceilings

Trimless fixture designed for use in drywall, mud-in ceiling applications Optional C-Channel bar hangers available

Butterfly brackets compatible with  $1/2" \times 1/2"$  channel, 1/2", 5/8", 3/4" bar hanger, 1/2" EMT, and furring strips (supplied by others)

## **LISTING**

ETL listed and conforms to UL1598 standard Certified to CSA22.2 NO.250.0. Rated for dry or damp locations

# **WARRANTY**

5 year limited warranty

LED system rated for operation in ambient environments up to 25°C



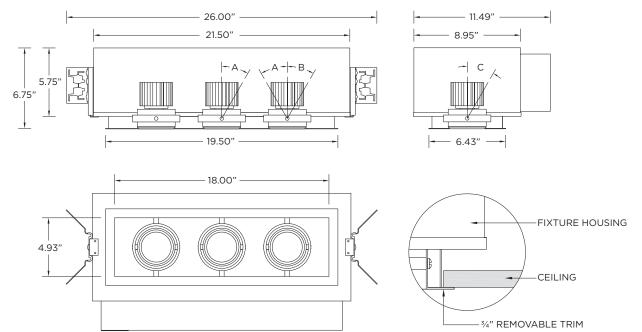
# **TRIM HOUSING OPTIONS**

NC - NEW CONSTRUCTION (NON-IC)

IC - IC HOUSING (2500LM MAX)

**CP -** CHICAGO PLENUM HOUSING

LUMEN OUTPUT	Α	В	С
Up to 2500lm	45°	45°	45°
3000lm	25°	45°	45°
4000lm	15°	45°	30°



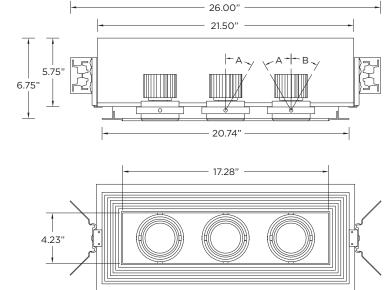
## TRIMLESS HOUSING OPTIONS

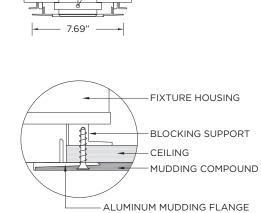
NC - NEW CONSTRUCTION (NON-IC)

IC - IC HOUSING (2500LM MAX)

**CP -** CHICAGO PLENUM HOUSING

LUMEN OUTPUT	Α	В	С
Up to 2500lm	45°	45°	45°
3000lm	25°	45°	45°
4000lm	15°	45°	30°





11.49" -

С

8.95" -



# **LUMEN OUTPUT REFERENCE CHART**

3G has upgraded our LED system and overall performance at no additional cost. We now offer 95+CRI as standard. All lumen outputs are delivered lumens. This new LED system is more efficient than our previous 80CRI, 90CRI, and 97CRI options. Please use these charts to cross-reference old lumen outputs with our new, 95+CRI lumen output options

## **80CRI REFERENCE CHARTS**

MATCH THE GRADIENT SHADE FROM THE OLD LUMEN OUTPUT CHART TO THE NEW LUMEN OUTPUT OPTION

OLD 80CRI SPECS					
LUMEN OUTPUT	DELIVERED LUMENS	SYSTEM WATTS	EFFICACY (LPW)		
1000	1080	10.3	105		
1500	1444	14.0	103		
2200	2089	22.0	95		
3000	2815	31.1	90		
4000	3958	43.0	92		

NEW 95+CRI SPECS					
LUMEN OUTPUT	DELIVERED LUMENS	SYSTEM WATTS	EFFICACY (LPW)		
1000	1000	8.1	123		
1500	1500	12.3	122		
2000	2000	16.2	123		
2500	2500	20.5	122		
3000	3000	25.8	116		
4000	4000	30.1	117		

# **90CRI REFERENCE CHARTS**

MATCH THE GRADIENT SHADE FROM THE OLD LUMEN OUTPUT CHART TO THE NEW LUMEN OUTPUT OPTION

OLD 90CRI SPECS					
LUMEN OUTPUT	DELIVERED LUMENS	SYSTEM WATTS	EFFICACY (LPW)		
1000	951	10.3	92		
1500	1271	14.0	91		
2200	1838	22.0	84		
3000	2477	31.1	79		
4000	3483	43.0	81		

NEW 95+CRI SPECS					
LUMEN OUTPUT	DELIVERED LUMENS	SYSTEM WATTS	EFFICACY (LPW)		
1000	1000	8.1	123		
1500	1500	12.3	122		
2000	2000	16.2	123		
2500	2500	20.5	122		
3000	3000	25.8	116		
4000	4000	30.1	117		