

3G-PDL45RF

4.5" DOWNLIGHT CYLINDER 7" AND 11" HEIGHT DYNAMIC WHITE

4.5" diameter high performance cylinders
Companion to 3G-DL45R series downlight family
Extruded aluminum housing with powder coated finish
Twist and lock construction and no visible hardware
Regressed LED source for enhanced glare control
Lumen range up to 2000lm (80+, 90+, and 97+ CRI options)
1% dimming standard with several integral driver options





PROJECT:					TYPE:				
CATALOG#:		DATE:			QTY:				
CAT. NO	FIXTURE HEIGHT		LED SOURCE LUMEN OUTPUT		CRI		BEAM ANGLE		
3G-PDL45RF	7H - 7" HEI 11H - 11" HEI "7H available in only. Maximum (DIM and Le or	GHT Dim to Warm 12001m output	 DW - DIM TO WARM (1800-3000K) TW - TUNABLE WHITE¹ (2700-6500K) 	08 - 800 LUMENS 12 - 1200 LUMENS 20 - 2000 LUMENS	H90-90+ CRI		10D - 10° ² 20D - 20° 40D - 40° 60D - 60° 90D - 90° * *90D reflector supplied standard with lens		
		DRIVER				INSERT FI	INSERT FINISH		
UNV - 120/277V 120 - 120V		DIM - 0-10V (100-1%) LE - PHASE DIM ³ (TRIAC/ELV, 100-1%) D01 - 0-10V (100-0.1%) ^{1,4} DALI - DALI (100-1%) ^{1,5} DHL2 - LUTRON HI-LUME (1% ECOSYSTEM) DMX - DMX (100-0%) ^{1,4}		WH - WHITE BK - BLACK SV - SILVER CF - CUSTOM RAL COLOR		BI - BLAC SI - SILVE	WI - WHITE BI - BLACK SI - SILVER CI - CUSTOM RAL COLOR		
CANOPY		SUSPENSIC	ION TYPE SUSPENSION LENGTH		OPTIONS				
WCN - WHITE (STANDARD) BCN - BLACK SCN - SILVER CFW - WHITE CONDUIT FEED CANOPY CFB - BLACK CONDUIT FEED CANOPY CFS - SILVER CONDUIT FEED CANOPY		RSB - BLA		C60 - 60" CABLE C120 - 120" CABLE S48 - 48" STEM S96 - 96" STEM		SB - SAN SF - SOF (SUP EMR - EMB	LS - LINEAR SPREAD LENS SB - SANDBLASTED LENS SF - SOFTENING LENS (SUPPLIED STANDARD) EMR - EMERGENCY BATTERY 6 (REMOTE)		
CANOFI				All suspension options are field o	uttable	Maximum 1 opt Not available w	ical accessory only ith 90D reflector option		

1 Tunable White option not available in 7" height. 11" model available with D01, DALI and DMX driver options only

2 10D reflector available with 800Im option only

3 Phase dimming options available in 120V only

4 Cable suspension not available with D01 an DMX drivers

5 DALI-2 (Type 6) provided as standard. Consult factory for DALI Type 8 option

6 Fixture operates at 6500K in emergency mode. Emergency battery installed remotely by others. Not accessible through the inside of the fixture




3G - Tunable White

BASED ON 20° BEAM ANGLE AND 3500K SOURCE

		90+ CRI	
LUMEN OUTPUT	DELIVERED LUMENS	SYSTEM WATTS	EFFICACY (LPW)
800LMs	N/A	N/A	N/A
1200LMs	1200	15.4	78
2000LMs	1689	23.2	73


10D - 10° BEAM ANGLE					
	3G-DDI 45DE-DW-08-H90-10D				
	LUMEN OUTPUT: DELIVERED LUMENS: SYSTEM WATTS: EFFICACY: CRI: CCT:				
20D - 20° BEAM ANGLE					
90° 90° 75° 75° 60° 1630 65° 45° 2200 46° 40° 46° 30° 55° 9° 15° 30°	3G-PDL45RF-DW-C LUMEN OUTPUT: DELIVERED LUMENS: SYSTEM WATTS: EFFICACY: CRI: CCT:	1200 LMs 1200 LMS			
40D - 40° BEAM ANGLE					
90° 90° 75° 75°	3G-PDL45RF-DW-0	98-H90-40D			
60° - 900 - 60° 45° - 1250 - 45° - 12250 - 45°	LUMEN OUTPUT: DELIVERED LUMENS: SYSTEM WATTS: EFFICACY: CRI: CCT:	1196 LMS			






BASED ON 20° BEAM ANGLE

LUMEN OUTPUT	90+ CRI (2700K)			90+ CRI (3500K)			90+ CRI (6500K)		
	DELIVERED LUMENS	SYSTEM WATTS	EFFICACY (LPW)	DELIVERED LUMENS	SYSTEM WATTS	EFFICACY (LPW)	DELIVERED LUMENS	SYSTEM WATTS	EFFICACY (LPW)
800LMs	N/A	N/A	N/A	N/A	N/A	N/A	N/A	N/A	N/A
1200LMs	1143	16.6	69	1180	16.6	71	1284	16.6	77
2000LMs	1622	24.5	66	1694	24.5	69	1807	24.5	74



CCT





HOUSING

Extruded aluminum housing with powder coated finish Twist and lock construction with no visible hardware

BEVELED INSERT

4.5" aperture with regressed LED source for enhanced glare control Cast aluminum insert with matte powder coated finish

OPTICS

Proprietary anodized, aluminum reflectors are field replaceable (10° reflector not interchangeable) Available in 10°, 20°, 40°, 60° and 90°

MOUNTING

1/2" diameter rigid stem option with sloped ceiling adapter (field cuttable) Standard, 18-gauge, 5 conductor single circuit braided power feed (black and white finish)

All hardware included for mounting to 4" octagonal junction box Canopy provided in white finish as standard

Conduit feed cut-out canopy option designed to mount to 4" octagonal junction box

WARRANTY

5 Year Warranty on LED and drivers

Manufacturer 1 Year Warranty for defects in material and workmanship under normal use

Ambient temperature at fixture should not exceed 25°C

LISTING

ETL listed and conforms to UL1598 standard. Certified to CSA22.2 No.250.0. Rated for indoor dry or damp locations

ELECTRICAL

Standard 0-10V, constant current drivers with 100-1% dimming range and >0.9 power factor

Standard 120/277V universal voltage drivers.

120V Forward Phase/Reverse Phase driver option with 100-1% dimming range eldoLED 0-10V driver option available with 100-0.01% dimming range eldoLED DALI and Lutron EcoSystem driver options available with 100-1% dimming range

DMX driver option available with 100-0% dimming range All drivers are integral and easily accessible through fixture aperture

EMERGENCY

Remote emergency battery installed by others (not accessible through fixture aperture) 7W output for 90 minutes (+/- 700lm at 80+ CRI) CA Title 24 Certified

Maximum remote mounting distance:

50ft (12AWG) or 25ft (14AWG) for fixtures operating at 3000lm or below 30ft (12AWG) or 20ft (14AWG) for fixtures operating above 3000lm Caution: Emergency Battery utilizes more than one power source and servicing should be performed by qualified personnel

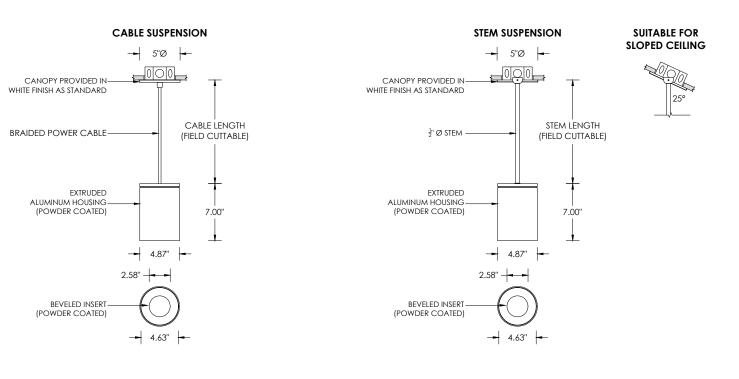
LED SYSTEM

Bridgelux LED module (field replaceable) Color consistency <3 SDCM Standard 90+ CRI Dim to Warm (1800K-3000K) Tunable White (2700K-6500K) L70 >50,000 hours 5 Year Warranty



RECESSED 4" OCTAGONAL JUNCTION BOX BY OTHERS

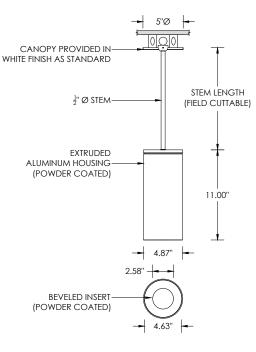
STANDARD CANOPY MOUNT



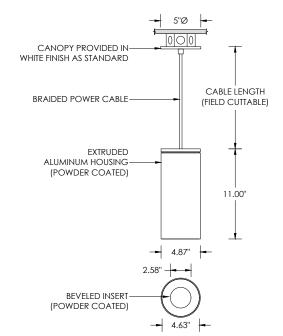
STEM SUSPENSION







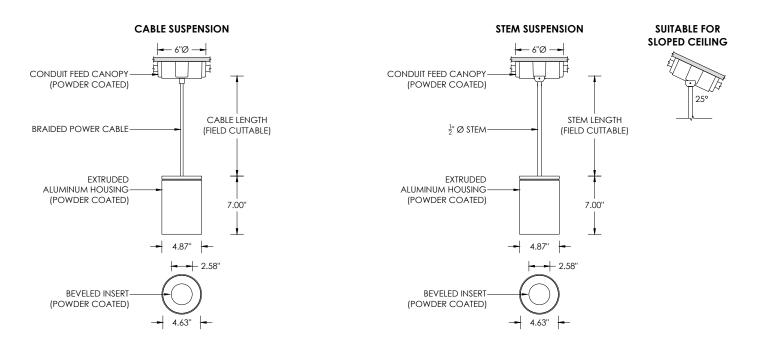


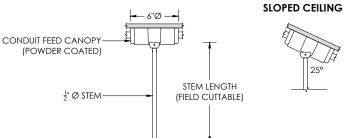




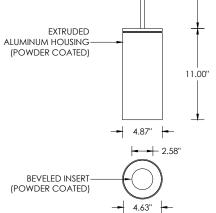
SURFACE 4" OCTAGONAL X 1.5" DEEP JUNCTION BOX BY OTHERS

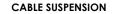
CONDUIT FEED CANOPY MOUNT (CFX OPTION)

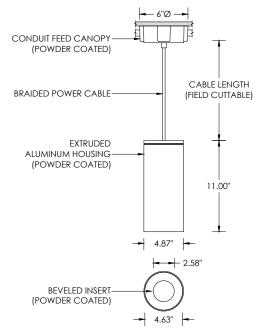




STEM SUSPENSION







SUITABLE FOR

25°



CONDUIT FEED CANOPY MOUNTING OPTIONS

