
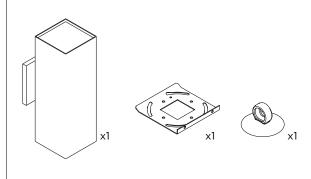


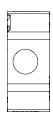
3.3" WALL CYLINDER DIRECT OR INDIRECT

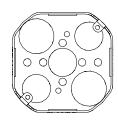


COMPONENTS



4" OCTAGONAL J-BOX REQUIRED FOR INSTALLATION

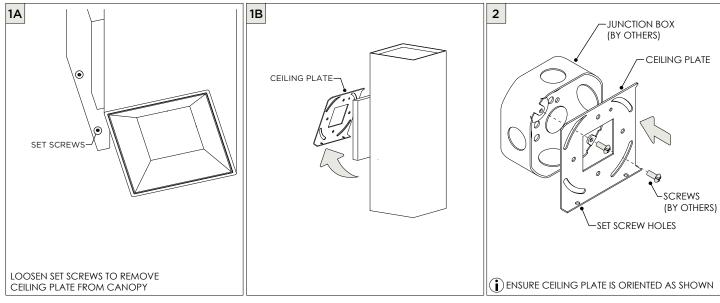


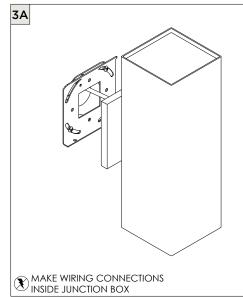


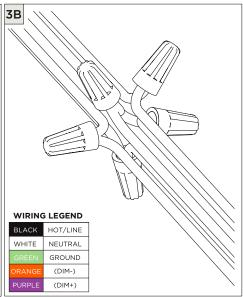
JUNCTION BOX (BY OTHERS)

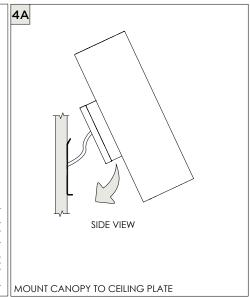
INSTRUCTION KEY	INFORMATION
⚠ ADDITIONAL	INSTALLATION SHOULD ONLY BE PERFORMED BY A CERTIFIED ELECTRICIAN
(i) ATTENTION	REFER TO LOCAL/NATIONAL CODES FOR PROPER INSTALLATION
	FAILURE TO FOLLOW INSTALLATION INSTRUCTION MAY VOID THE WARRANTY
POWER ON	DO NOT TOUCH LEDS. LEDS MUST BE PROTECTED FROM MECHANICAL STRESS OR DEBRIS
POWER OFF	TURN OFF POWER DURING INSTALLATION OR SERVICING

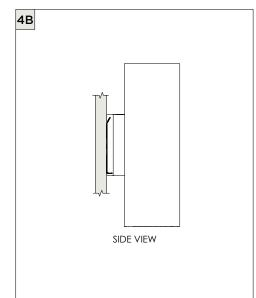


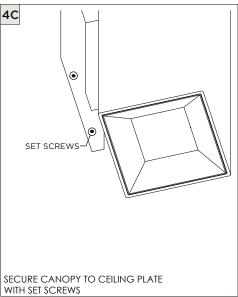


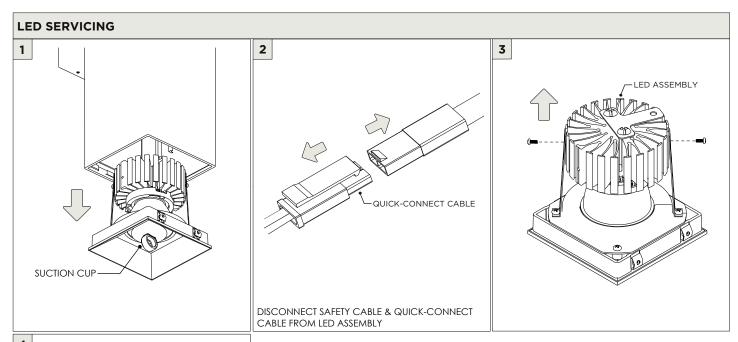


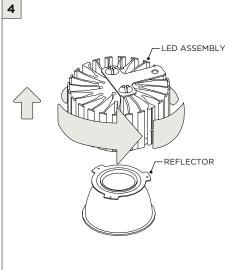




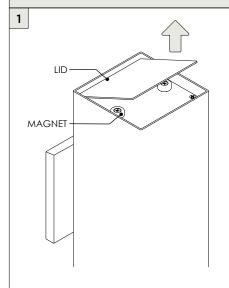


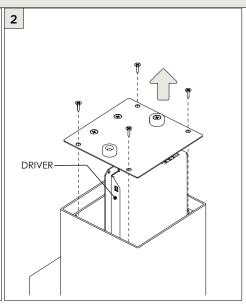






DRIVER SERVICING - DIRECT OR INDIRECT ONLY





DRIVER SERVICING - DIRECT/INDIRECT

