

# 3.3"/4.5" ROUND FIXED DOWNLIGHT SPECIALTY CEILINGS



# (i) THE IMAGES SHOWN ARE FOR ILLUSTRATION PURPOSES ONLY AND MAY NOT BE AN EXACT REPRESENTATION OF THE PRODUCT

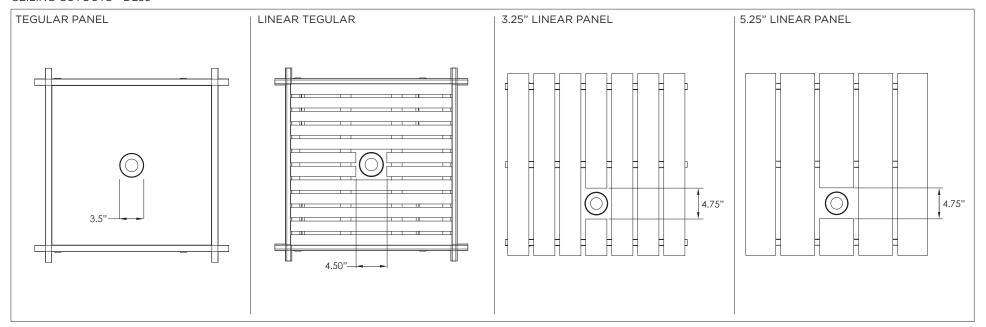
INCLUDED COMPONENTS	
SH - SHALLOW HOUSING (FOR NEW CONSTRUCTION ONLY)	NC/IC - NEW CONSTRUCTION HOUSING (FOR NEW CONSTRUCTION ONLY)
SHALLOW HOUSING BAR HANGERS + LED ASSEMBLY	NEW CONSTRUCTION FRAME BAR HANGERS + LED ASSEMBLY

INSTRUCTION KEY	INFORMATION
ADDITIONAL	INSTALLATION SHOULD ONLY BE PERFORMED BY A CERTIFIED ELECTRICIAN
	REFER TO LOCAL/NATIONAL CODES FOR PROPER INSTALLATION
T ATTENTION	FAILURE TO FOLLOW INSTALLATION INSTRUCTION MAY VOID THE WARRANTY
POWER ON	DO NOT TOUCH LEDS. LEDS MUST BE PROTECTED FROM MECHANICAL STRESS OR DEBRIS
POWER OFF	TURN OFF POWER DURING INSTALLATION OR SERVICING

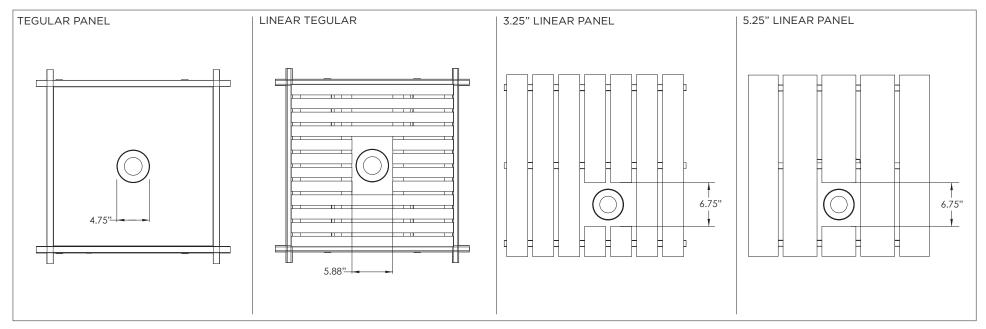
www.3GLIGHTING.com | P: 905-850-2305 TF: 888-448-0440 4/28/2025



#### CEILING CUTOUTS - DL33

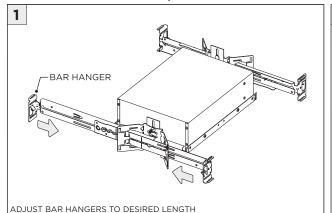


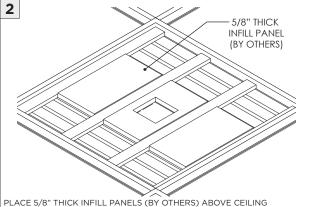
#### **CEILING CUTOUTS - DL45**

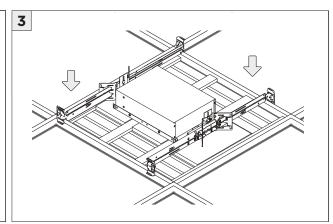


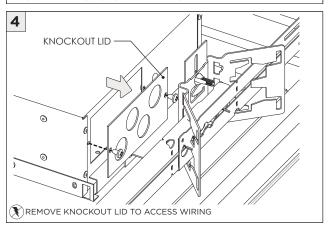


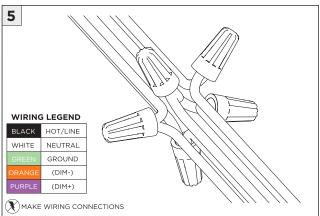
# **SH -** SHALLOW HOUSING (FOR NEW CONSTRUCTION ONLY)





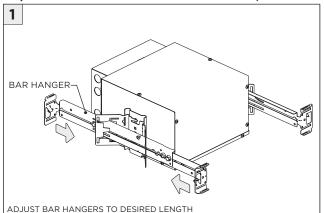


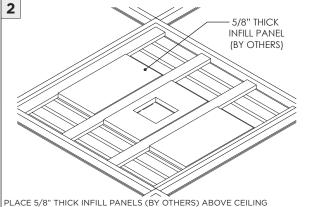


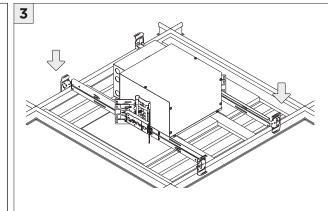


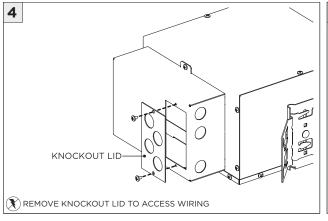


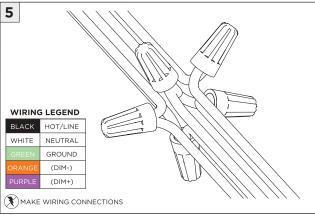
# NC/IC - NEW CONSTRUCTION HOUSING (FOR NEW CONSTRUCTION ONLY)





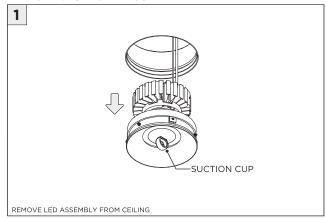


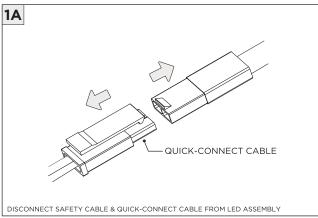


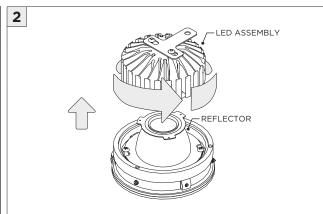


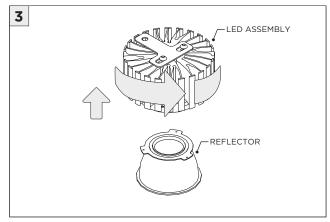
#### **INSTALLATION INSTRUCTIONS**

# **LED SERVICING - DL33**



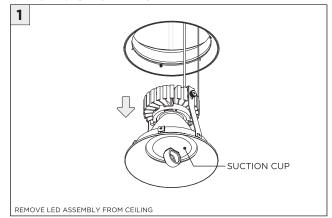


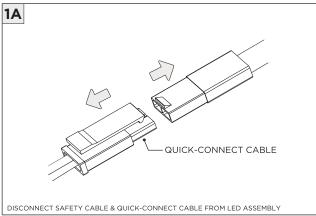


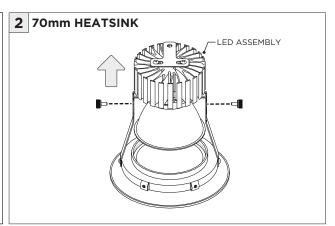


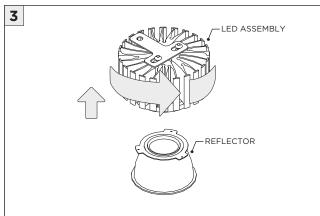
#### **INSTALLATION INSTRUCTIONS**

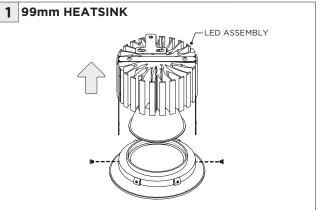
# **LED SERVICING - DL45**

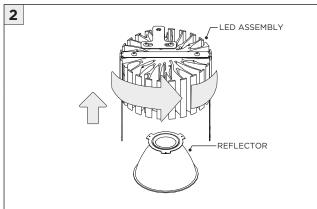












# **3.3"/4.5" ROUND FIXED DOWNLIGHT** SPECIALTY CEILINGS

