

3.3" SQUARE FIXED DOWNLIGHT

SPECIALTY CEILINGS

(i) THE IMAGES SHOWN ARE FOR ILLUSTRATION PURPOSES ONLY AND MAY NOT BE AN EXACT REPRESENTATION OF THE PRODUCT

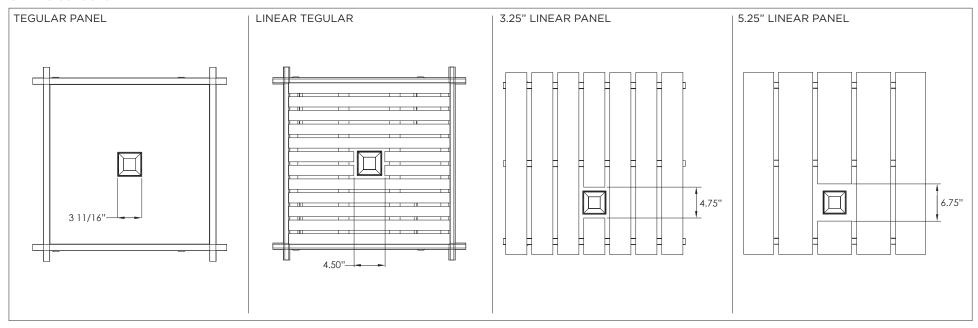
INCLUDED COMPONENTS NC/IC - NEW CONSTRUCTION HOUSING (FOR NEW CONSTRUCTION ONLY) **SH -** SHALLOW HOUSING (FOR NEW CONSTRUCTION ONLY) SHALLOW HOUSING BAR HANGERS NEW CONSTRUCTION FRAME **BAR HANGERS** + LED ASSEMBLY + LED ASSEMBLY

INSTRUCTION KEY	INFORMATION
i ATTENTION POWER ON	INSTALLATION SHOULD ONLY BE PERFORMED BY A CERTIFIED ELECTRICIAN REFER TO LOCAL/NATIONAL CODES FOR PROPER INSTALLATION FAILURE TO FOLLOW INSTALLATION INSTRUCTION MAY VOID THE WARRANTY DO NOT TOUCH LEDS. LEDS MUST BE PROTECTED FROM MECHANICAL STRESS OR DEBRIS TURN OFF POWER DURING INSTALLATION OR SERVICING

www.3GLIGHTING.com | P: 905-850-2305 TF: 888-448-0440 4/28/2025



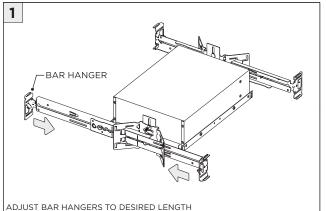
CEILING CUTOUTS

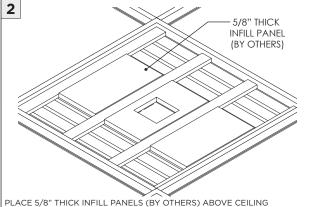


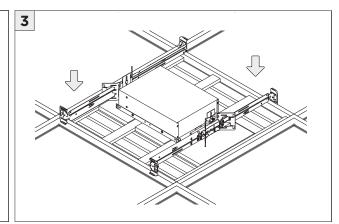


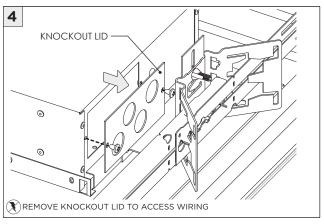
3.3" SQUARE FIXED DOWNLIGHT SPECIALTY CEILINGS

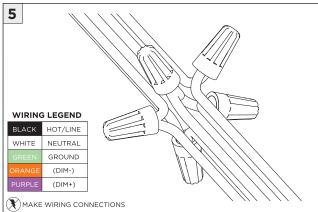
SH - SHALLOW HOUSING (FOR NEW CONSTRUCTION ONLY)





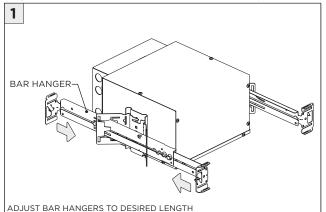


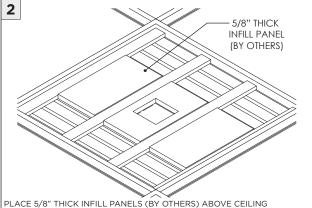


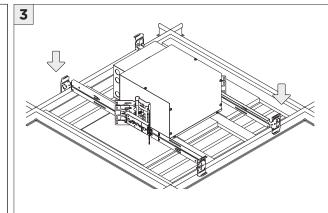


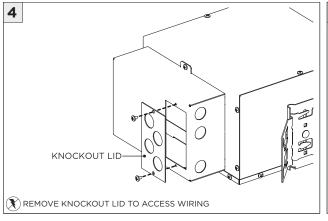
INSTALLATION INSTRUCTIONS

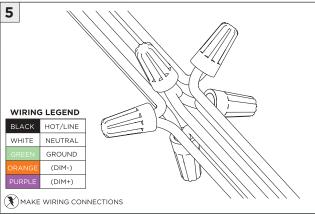
NC/IC - NEW CONSTRUCTION HOUSING (FOR NEW CONSTRUCTION ONLY)





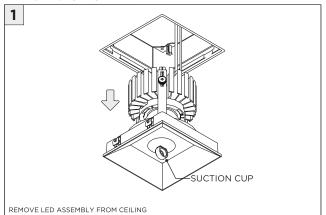


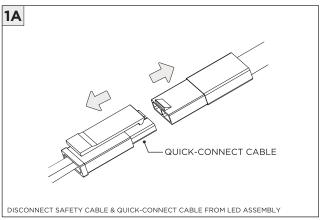


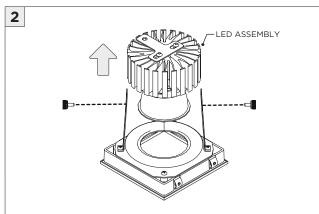


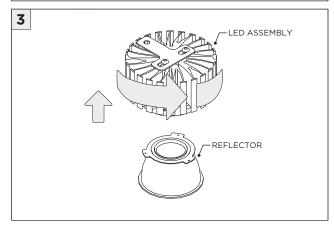
INSTALLATION INSTRUCTIONS

LED SERVICING





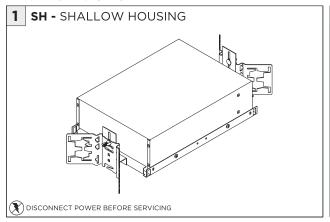


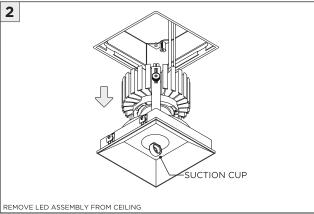


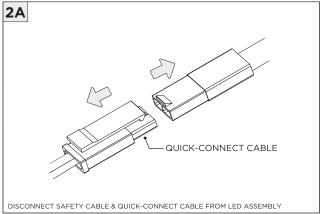
3.3" SQUARE FIXED DOWNLIGHT SPECIALTY CEILINGS

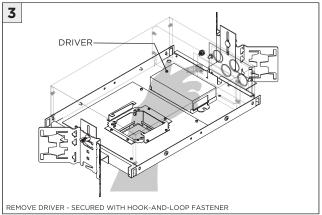
INSTALLATION INSTRUCTIONS

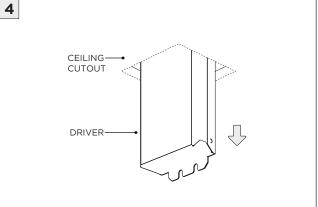
DRIVER SERVICING

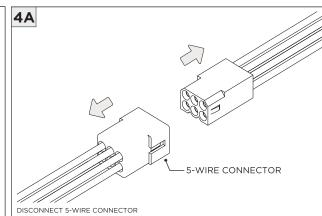












3.3" SQUARE FIXED DOWNLIGHT SPECIALTY CEILINGS

DRIVER SERVICING

